

# California Health Workforce Research Data Center

Ross Lallian, Health Workforce Development Research and Evaluation Chief, Department of Health Care Access and Information

## Purpose of Presentation

- Research Data Center (RDC) overview
- RDC data sources
- Workforce data use cases
- Gather your feedback



## RDC: Background

- Assembly Bill 133 created the Health Workforce RDC.
  - Central source of health care workforce and education data in the state.
- HCAI will produce an annual report to the legislature.
  - Identify education and employment trends.
  - Report on supply and demand and gaps in the educational pipeline.
  - Inform state policy to address workforce issues.
  - Describe workforce program outcomes and effectiveness.



### RDC: Data Sources

- Administrative data:
  - Health and Safety Code 128051 gives HCAI authority.
  - Allows for improvements in data quality and response rates.
- Survey data
- Public data



## RDC: Administrative Data Collection

#### Data from:

- Employment Development Department (EDD).
- State licensing boards.
- State higher education entities.

#### Data includes:

- Supply and demand for workers.
- Geographical distribution or workers.
- Diversity of the workforce.
- Educational capacity to produce workers.

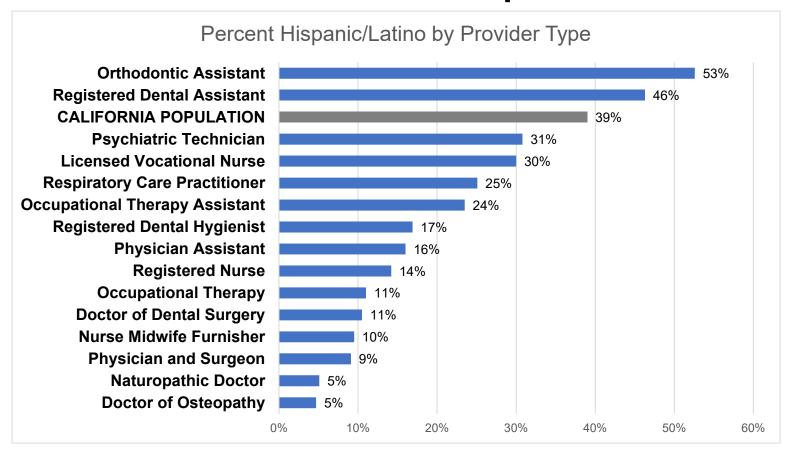


## RDC: State Licensing Board Data

- Data collection integrated into the license renewal process.
- Collects a standard set of information from every licensee every two years:
  - Practice location
  - Hours spent in direct patient care
  - Specialty
  - Race/Ethnicity
  - Languages spoken
  - Retirement plans
  - Education background

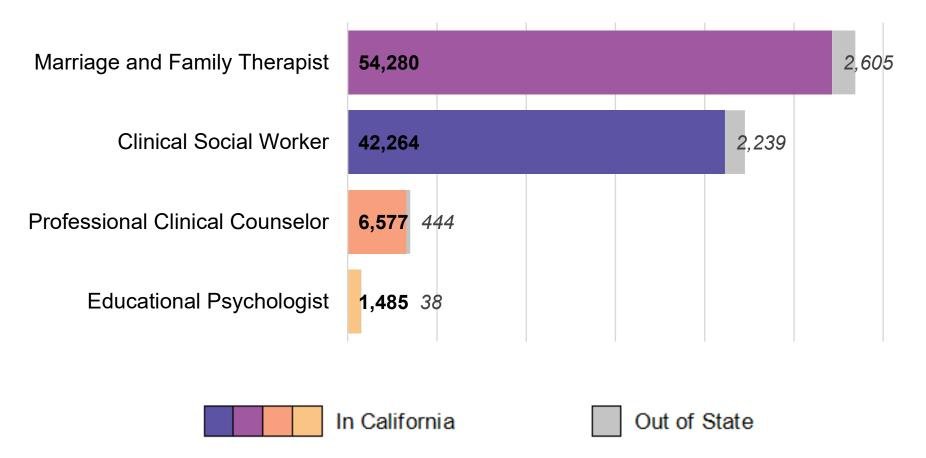


## Licensure Data Example

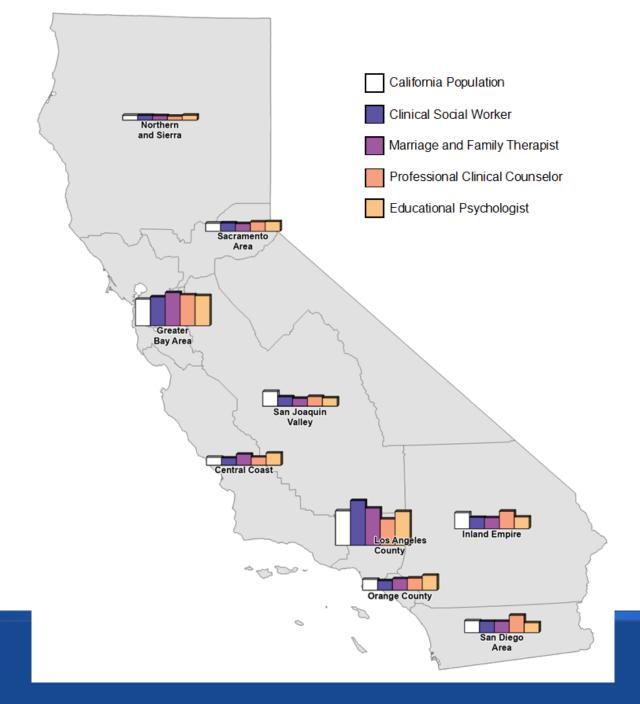




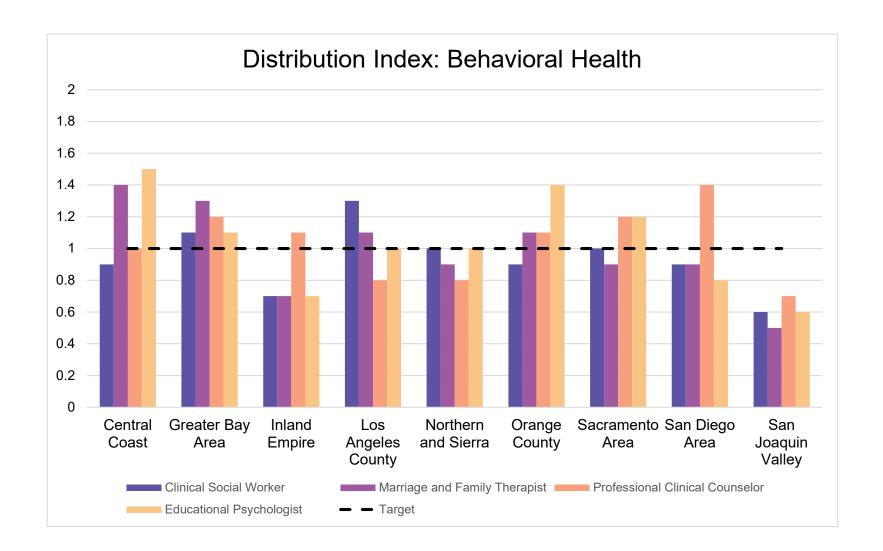
#### Active Licenses: Behavioral Health



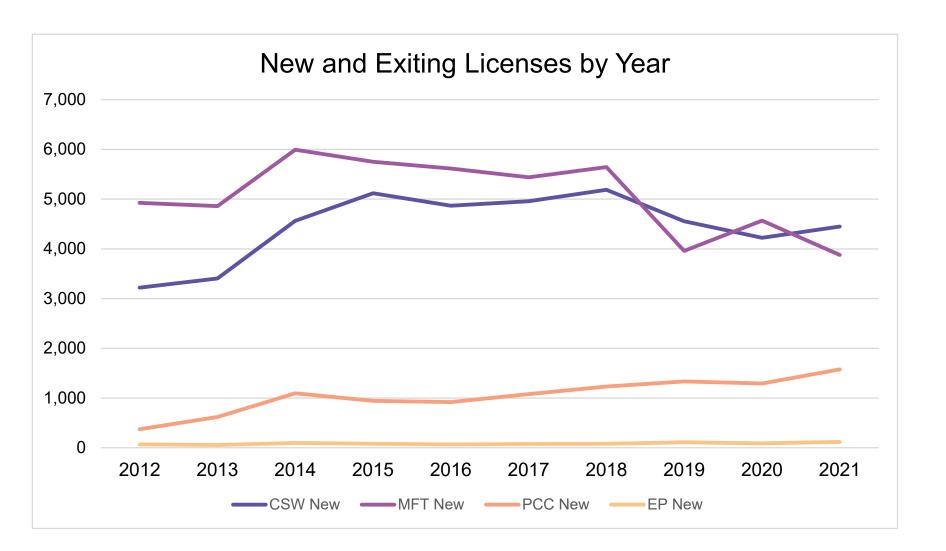




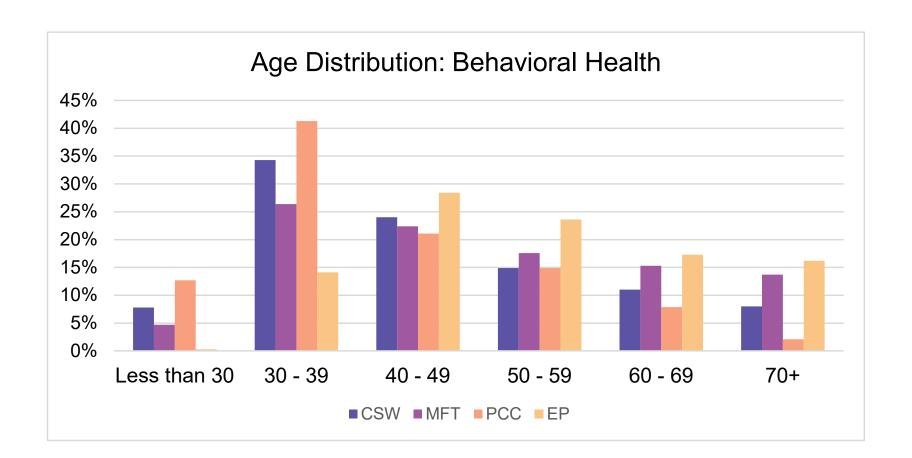






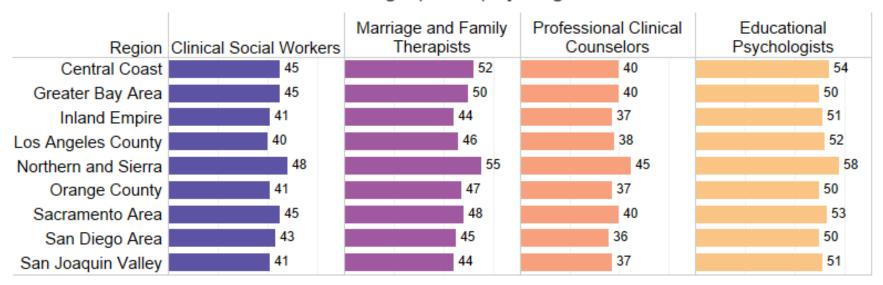






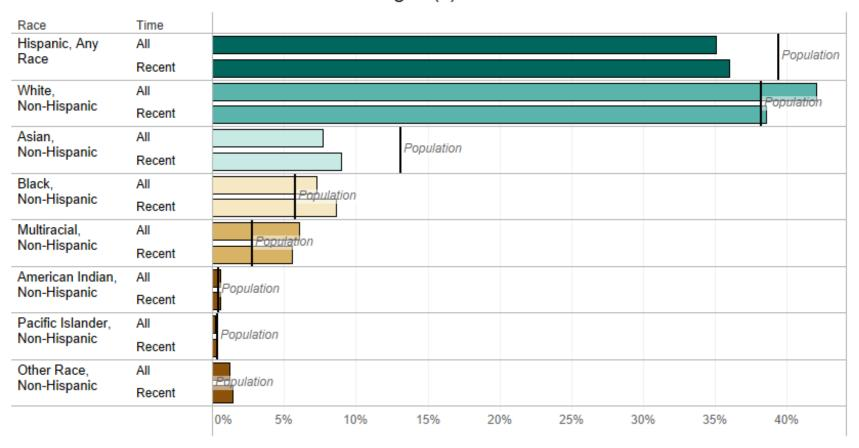


#### Median Age (Years) by Region



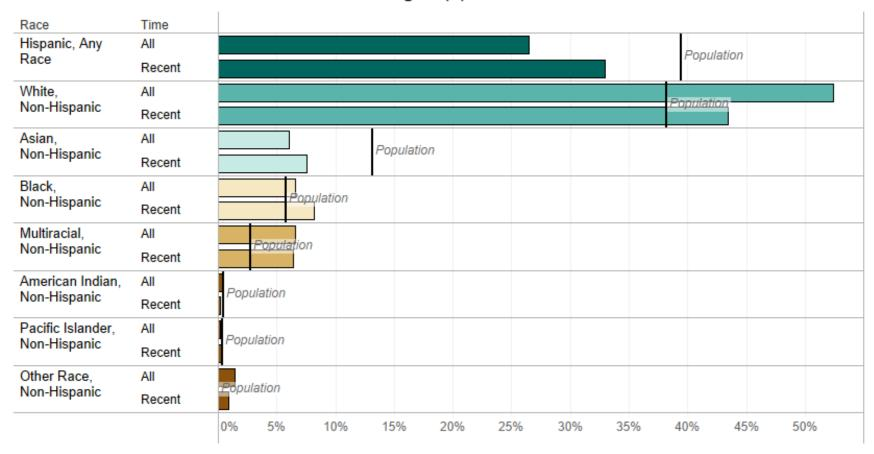


## ACSW & LCSW by Race/Ethnicity Region(s): All



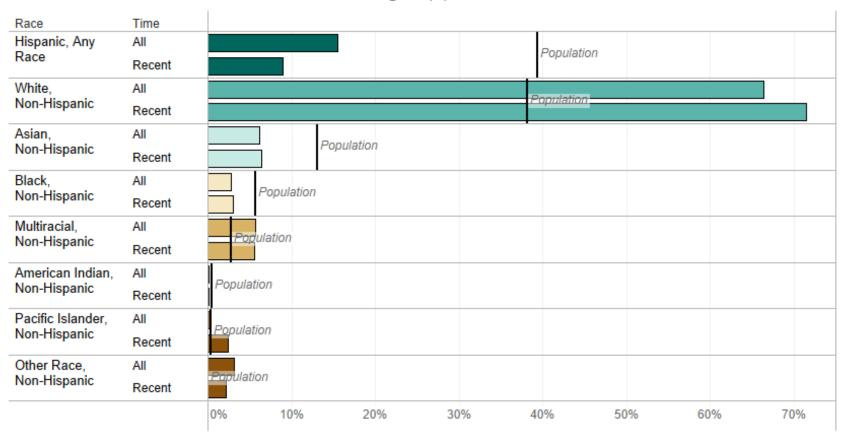


## AMFT & LMFT by Race/Ethnicity Region(s): All



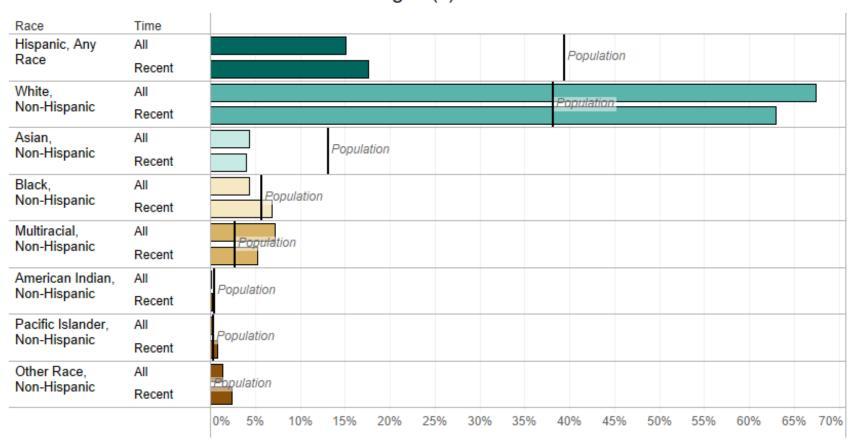


#### LPCC by Race/Ethnicity Region(s): All





#### LEP by Race/Ethnicity Region(s): All





# Workforce by Hospital Utilization Data

- Integration with hospital utilization data creates new research opportunities.
  - Example: Potential relationships between hospital burden and provider shortages

Emergency Department Volume and Capacity, 2019





## Q&A

- How can data about workforce supply and demand help the Board achieve its goals?
- How can we continue to engage you and your constituents on the RDC?



## **Contact Information**

Please contact me with any questions at:

Ross.Lallian@hcai.ca.gov 916.639.2691

